


Title:	PLC System Reset				ID:
					130
17.07.13		Response:	Model:	Author:	
			-	СМа	

PLC Factory Reset


Issue: PLC blocked, with display red



Step 1: - Remove power

- Press and hold up and down key simultaneously
- Wait for flashing green display





Step 2: - Press and hold **♂** and **⇔** simultaneously - A green flashing test pattern will appear on the display



Press until test pattern appears

Step 3: - Press and hold **5** and ↔ buttons simultaneously


- Wait for flashing to stop



- Step 4 Push the $\ensuremath{\mathbf{O}}$ and $\ensuremath{\boldsymbol{\leftrightarrow}}$ buttons simultaneously again
 - Wait for the display to flicker between green and red



- Step 5 Push the ♂ and ↔ buttons simultaneously again
 - Wait for above message to appear on the display



after you turn power back on, this should appear

- Step 6: Power off PLC and wait 10 seconds

 - Turn the power back on
 The text "Error 40" should now appear on the display
 The PLC is now ready for re-programming